

KEY STAGE 2

In upper Key Stage 2, children build on secure foundations in calculation, and develop fluency, accuracy and flexibility in their approach to the four operations. They work with whole numbers and adapt their skills to work with decimals, and they continue to develop their ability to select appropriate, accurate and efficient operations.

Key language: decimal, column methods, exchange, partition, mental method, ten thousand, hundred thousand, million, factor, multiple, prime number, square number, cube number

Addition and subtraction: Children build on their column methods to add and subtract numbers with up to seven digits, and they adapt the methods to calculate efficiently and effectively with decimals, ensuring understanding of place value at every stage. Children compare and contrast methods, and they select mental methods or jottings where appropriate and where these are more likely to be efficient or accurate when compared with formal column methods.Multiplication and division: Building on their understanding, children develop methods with an understanding of place value, and they continue to use the key skill of unitising to multiply and divide by 10, 100 and 1,000.Fractions: Children find fractions of amounts, multiply a fraction by a whole number, and add and subtract fractions with different denominators. Children become more confident working with improper fractions and mixed numbers and can calculate with them. Understanding of decimals with up to 3 decimal adapted for division by single-digit and 2-digit numbers and are understood alongside the area model and place value. In Year 6, children develop a secure understanding of how division is related to fractions. Multiplication and division of decimals are also introduced and refined in Year 6.Fractions: Children find fractions of amounts, multiply a fraction by a whole number, and add and subtract fractions with different denominators. Children them. Understanding of decimals with up to 3 decimal places is built through place value and as fractions, and children calculate with decimals in the context of measure as well as in pure arithmetic.Keiter find in the context of measure as well as in pure arithmetic.Image: model and place value. In Year 6, children develop a secure understanding of how division is related to fractions. Multipl			
	column methods to add and subtract numbers with up to seven digits, and they adapt the methods to calculate efficiently and effectively with decimals, ensuring understanding of place value at every stage. Children compare and contrast methods, and they select mental methods or jottings where appropriate and where these are more likely to be efficient or accurate when compared with formal column methods. Bar models are used to represent the calculations required to solve problems and may indicate	understanding, children develop methods to multiply up to 4-digit numbers by single-digit and 2-digit numbers. Children develop column methods with an understanding of place value, and they continue to use the key skill of unitising to multiply and divide by 10, 100 and 1,000. Written division methods are introduced and adapted for division by single-digit and 2-digit numbers and are understood alongside the area model and place value. In Year 6, children develop a secure understanding of how division is related to fractions. Multiplication and division of decimals are also	multiply a fraction by a whole number and by another fraction, divide a fraction by a whole number, and add and subtract fractions with different denominators. Children become more confident working with improper fractions and mixed numbers and can calculate with them. Understanding of decimals with up to 3 decimal places is built through place value and as fractions, and children calculate with decimals in the context of measure as well as in pure arithmetic. Children develop an understanding of percentages in relation to hundredths, and they understand how to work with common



		Year 5	
	Concrete	Pictorial	Abstract
Year 5 Addition			
Column addition with whole numbers	Use place value equipment to represent additions. Add a row of counters onto the place value grid to show 15,735 + 4,012.	Represent additions, using place value equipment on a place value grid alongside written methods. $\frac{TTh}{1000} Th H T O O O O O O O O O O O O O O O O O O$	Use column addition, including exchanges. TTh Th H T O 1 9 1 7 5 + 1 8 4 1 7 3 7 5 9 2
Representing additions		Bar models represent addition of two or more numbers in the context of problem solving. $\begin{array}{c c} & & & \\ \hline flq,57q & f28,370 & f16,725 \\ \hline flq,57q & f1$	Use approximation to check whether answers are reasonable. $\frac{TTh Th H T O}{2 3 4 0 5} \qquad \frac{TTh Th H T O}{2 3 4 0 5} + \frac{7 8 9 2}{2 0 2 9 7} + \frac{7 8 9 2}{3 1 2 9 7}$

Power Maths © Pearson 2022



Adding tenths	Link measure with addition of decimals. <i>Two lengths of fencing are 0.6 m and</i> <i>0.2 m.</i> <i>How long are they when added together?</i> 0.6 m 0.2 m	Use a bar model with a number line to add tenths.	Understand the link with adding fractions. $\frac{6}{10} + \frac{2}{10} = \frac{8}{10}$ 6 tenths + 2 tenths = 8 tenths 0.6 + 0.2 = 0.8
		0.6 + 0.2 = 0.8 6 tenths + 2 tenths = 8 tenths	
Adding decimals using column addition	Use place value equipment to represent additions. Show 0.23 + 0.45 using place value counters.	Use place value equipment on a place value grid to represent additions. Represent exchange where necessary. $\underbrace{\boxed{\circ \cdot \text{Tth}}_{\circ \cdot \text{Q}} \underbrace{\xrightarrow{\circ \cdot \text{Tth}}_{\circ \cdot \text{Q}} \underbrace{\xrightarrow{\circ \cdot \text{Q}}_{\circ \cdot \text{Q}} \underbrace{\xrightarrow{\circ \cdot \text{Q}} \xrightarrow{\circ \cdot \text{Q$	Add using a column method, ensuring that children understand the link with place value. $\frac{O \cdot Tth Hth}{0 \cdot 2 \cdot 3}$ + $\frac{O \cdot 4 \cdot 5}{0 \cdot 6 \cdot 8}$ Include exchange where required, alongside an understanding of place value. $\frac{O \cdot Tth Hth}{0 \cdot 9 \cdot 2}$ + $\frac{O \cdot 3 \cdot 3}{1 \cdot 2 \cdot 5}$ Include additions where the numbers of decimal places are different. 3.4 + 0.65 = ? $\frac{O \cdot Tth Hth}{3 \cdot 4 \cdot 0}$ + $\frac{O \cdot 6 \cdot 5}{0 \cdot 6 \cdot 5}$

Power Maths © Pearson 2022



Year 5 Subtraction			
Column subtraction with whole numbers	Use place value equipment to understand where exchanges are required. 2,250 – 1,070	Represent the stages of the calculation using place value equipment on a grid alongside the calculation, including exchanges where required. $15,735 - 2,582 = 13,153$ $\begin{array}{rrrrrrrrrrrrrrrrrrrrrrrrrrrrrrrrrrrr$	Use column subtraction methods with exchange where required. $\frac{\text{TTh Th H T O}}{\frac{5}{6} \frac{11}{2} \frac{10}{0} \frac{9}{7}}$ $-\frac{18534}{43563}$ $62,097 - 18,534 = 43,563$
Checking strategies and representing subtractions		Bar models represent subtractions in problem contexts, including 'find the difference'. Athletics Stadium 75,450 Hockey Centre $42,300$ Velodrome 15,735 $\stackrel{}{\leftarrow}$?	Children can explain the mistake made when the columns have not been ordered correctly. $ \begin{array}{r} \hline Th Th H T 0 \\ \hline \hline 7 8 7 7 \\ + \frac{4}{5} 0 1 2 \\ \hline 5 7 9 9 7 \end{array} $ $ \begin{array}{r} \hline Th Th H T 0 \\ \hline 7 8 7 7 \\ + \frac{4}{2} 1 8 8 \\ \hline 1 \\ \hline \end{array} $ Use approximation to check calculations. <i>I calculated 18,000 + 4,000 mentally to check my subtraction.</i>



Choosing efficient methods			To subtract two large numbers that are close, children find the difference by counting on. 2,002 - 1,995 = ? 45 - 1,995 = 2,000 Use addition to check subtractions. <i>I calculated 7,546 - 2,355 = 5,191.</i> <i>I will check using the inverse.</i>
Subtracting decimals	Explore complements to a whole number by working in the context of length. 0.49 m 1 m - 0 m = 0 m 1 - 0.49 = ?	Use a place value grid to represent the stages of column subtraction, including exchanges where required. $5 \cdot 74 - 2 \cdot 25 = ?$	Use column subtraction, with an understanding of place value, including subtracting numbers with different numbers of decimal places. $3 \cdot 921 - 3 \cdot 75 = ?$ $\frac{0 \cdot \text{Tth } \text{Hth } \text{Thth}}{3 \cdot 9 + 2 + 1}$ $- \frac{3 \cdot 7 + 5 + 0}{3 \cdot 9 + 2 + 1}$



		O • Tth Hth O · Tth Hth •	
		• • • • • • • • • • • • • • • • • • •	
		Exchange I tenth for I0 hundredths.	
		O • Tth Hth O · Tth Hth	
		$\begin{array}{c} \bullet \bullet$	
		Now subtract the 5 hundredths.	
		O • Tth Hth O · Tth Hth	
		$\begin{array}{c c} \bullet \bullet$	
		Now subtract the 2 tenths, then the 2 ones.	
		O • Tth Hth O · Tth Hth	
		$\begin{array}{c c} \bullet & \swarrow & \bullet & \bullet & \bullet & \bullet \\ \bullet & & \bullet & \bullet & \bullet & \bullet \\ \bullet & & \bullet & \bullet$	
Year 5 Multiplication			
Understanding factors	Use cubes or counters to explore the meaning of 'square numbers'.	Use images to explore examples and non- examples of square numbers.	Understand the pattern of square numbers in the multiplication tables.
	25 is a square number because it is made from 5 rows of 5.	3338	Use a multiplication grid to circle each square number. Can children spot a pattern?
	Use cubes to explore cube numbers.	8888 () () () () () () () () ()	pattern
		$8 \times 8 = 64$ $8^2 = 64$	

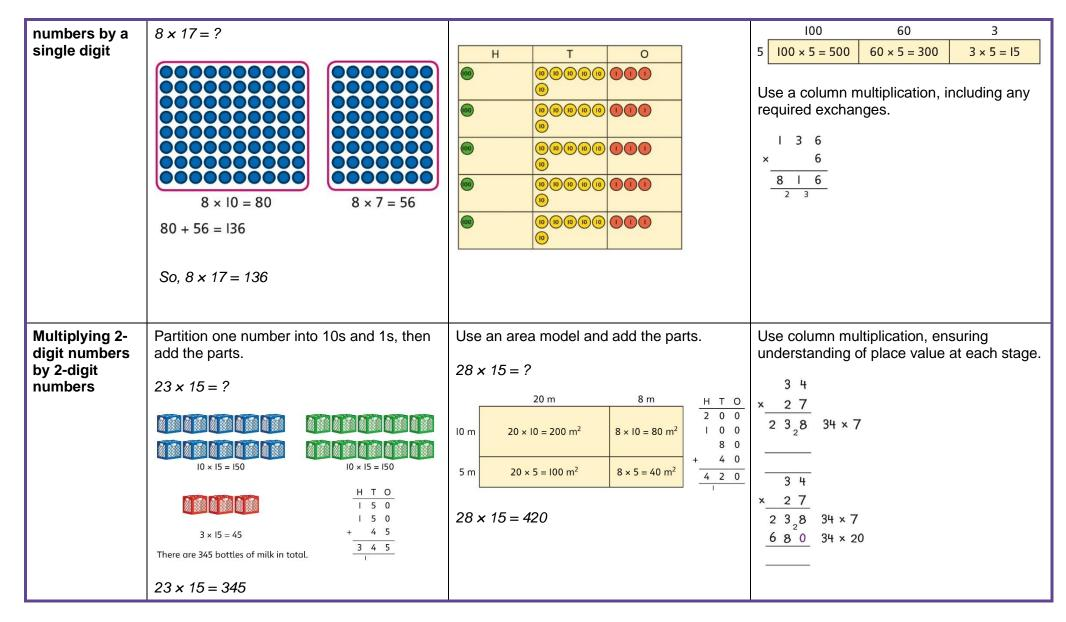
Power Maths © Pearson 2022



	8 is a cube number.	12 is not a square number, because you cannot multiply a whole number by itself to make 12.	
Multiplying by 10, 100 and 1,000	Use place value equipment to multiply by 10, 100 and 1,000 by unitising. $\frac{4 \times 1 = 4 \text{ ones} = 4}{4 \times 10 = 4 \text{ tens} = 40}$	Understand the effect of repeated multiplication by 10.	Understand how exchange relates to the digits when multiplying by 10, 100 and 1,000. $\begin{array}{c c} H & T & O \\ \hline I & 7 \\ \hline 17 \times 10 = 170 \\ 17 \times 100 = 17 \times 10 \times 10 = 1,700 \\ \end{array}$
Multiplying by	Use place value equipment to explore	Use place value equipment to represent	$17 \times 100 = 17 \times 10 \times 10 = 1,700$ $17 \times 1,000 = 17 \times 10 \times 10 \times 10 = 17,000$ Use known facts and unitising to multiply.
multiples of 10, 100 and 1,000	5 groups of 3 ones is 15 ones. 5 groups of 3 tens is 15 tens. So, I know that 5 groups of 3 thousands would be 15 thousands.	how to multiply by multiples of 10, 100 and 1,000. $4 \times 3 = 12$ $4 \times 300 = 1,200$ $6 \times 4 = 24$ $6 \times 400 = 2,400$	$5 \times 4 = 20$ $5 \times 40 = 200$ $5 \times 400 = 2,000$ $5 \times 4,000 - 20,000$ $5,000 \times 4 = 20,000$
Multiplying up to 4-digit	Explore how to use partitioning to multiply efficiently.	Represent multiplications using place value equipment and add the 1s, then 10s, then 100s, then 1,000s.	Use an area model and then add the parts.

Power Maths © Pearson 2022





Power Maths © Pearson 2022



		$\begin{array}{r} 3 \ 4 \\ \times \underline{2 \ 7} \\ 2 \ 3 \ 2 \\ 8 \\ 34 \\ \times \underline{7} \\ \underline{6 \ 8 \ 0} \\ 9 \ 1 \\ 8 \\ 34 \\ \times \underline{27} \end{array}$
Multiplying up to 4-digits by 2-digits	Use the area model then add the parts. $ \begin{array}{c ccccccccccccccccccccccccccccccccccc$	Use column multiplication, ensuring understanding of place value at each stage. $ \begin{array}{r} & 1 & 4 & 3 \\ \times & 1 & 2 \\ \hline & 2 & 8 & 6 & 143 \times 2 \\ \hline & 1 & 2 & 8 & 6 & 143 \times 10 \\ \hline & 1 & 7 & 1 & 6 & 143 \times 10 \\ \hline & 1 & 7 & 1 & 6 & 143 \times 12 \\ \end{array} $ Progress to include examples that require multiple exchanges as understanding, confidence and fluency build. $1,274 \times 32 = ?$ First multiply 1,274 by 2. $ \begin{array}{r} & 1 & 2 & 7 & 4 \\ \times & 3 & 2 \\ \hline & 2 & 5 & 4 & 8 & 1.274 \times 2 \\ \hline & Then multiply 1,274 by 30. \end{array} $ $ \begin{array}{r} & 1 & 2 & 7 & 4 \\ \times & 3 & 2 \\ \hline & 2 & 5 & 4 & 8 & 1.274 \times 2 \\ \hline & Then multiply 1,274 by 30. \end{array} $ $ \begin{array}{r} & 1 & 2 & 7 & 4 \\ \times & 3 & 2 \\ \hline & 2 & 5 & 4 & 8 & 1.274 \times 2 \\ \hline & 3 & 8 & 2 & 2 & 0 \\ \hline & Finally, find the total. \end{array} $

Power Maths © Pearson 2022



Multiplying decimals by 10, 100 and 1,000	Use place value equipment to explore and understand the exchange of 10 tenths, 10 hundredths or 10 thousandths.	Represent multiplication by 10 as exchange on a place value grid. $\overrightarrow{0}$ $\overrightarrow{1}$ 1	$\begin{array}{c ccccccccccccccccccccccccccccccccccc$
Year 5 Division			
Understanding factors and prime numbers	Use equipment to explore the factors of a given number. $24 \div 3 = 8$ $24 \div 8 = 3$ 8 and 3 are factors of 24 because they divide 24 exactly.	Understand that prime numbers are numbers with exactly two factors. $13 \div 1 = 13$ $13 \div 2 = 6 r 1$ $13 \div 4 = 4 r 1$ 1 and 13 are the only factors of 13. 13 is a prime number.	Understand how to recognise prime and composite numbers. <i>I know that 31 is a prime number because it</i> <i>can be divided by only 1 and itself without</i> <i>leaving a remainder.</i> <i>I know that 33 is not a prime number as it</i> <i>can be divided by 1, 3, 11 and 33.</i>

Power Maths © Pearson 2022



	24 ÷ 5 = 4 remainder 4. 5 is not a factor of 24 because there is a remainder.		I know that 1 is not a prime number, as it has only 1 factor.
Understanding inverse operations and the link with multiplication, grouping and sharing	Use equipment to group and share and to explore the calculations that are present. <i>I have 28 counters.</i> <i>I made 7 groups of 4. There are 28 in total.</i> <i>I have 28 in total. I shared them equally into</i> <i>7 groups. There are 4 in each group.</i> <i>I have 28 in total. I made groups of 4. There</i> <i>are 7 equal groups.</i>	Represent multiplicative relationships and explore the families of division facts. 000000000000000000000000000000000000	Represent the different multiplicative relationships to solve problems requiring inverse operations. $12 \div 3 = 2$ $12 \div 3 = 12$ $12 \div 3 = 12$ $12 \div 3 = 12$ Understand missing number problems for division calculations and know how to solve them using inverse operations. $22 \div ? = 2$ $22 \div 2 = ?$? $\div 2 = 22$? $\div 22 = 2$
Dividing whole numbers by 10, 100 and 1,000	Use place value equipment to support unitising for division. $4,000 \div 1,000$ $4,000 \times 1,000$ 4,000 is 4 thousands. $4 \times 1,000 = 4,000$	Use a bar model to support dividing by unitising. $380 \div 10 = 38$ 380	Understand how and why the digits change on a place value grid when dividing by 10, 100 or 1,000. $\begin{array}{rrrrrrrrrrrrrrrrrrrrrrrrrrrrrrrrrrrr$

Power Maths © Pearson 2022



	So, 4,000 ÷ 1,000 = 4	380 is 38 tens. 38 × 10 = 380 10 × 38 = 380 So, 380 ÷ 10 = 38	3,200 ÷ 100 = 32 So, the digits will move two places to the right.
Dividing by multiples of 10, 100 and 1,000	Use place value equipment to represent known facts and unitising. 15 ones put into groups of 3 ones. There are 5 groups. $15 \div 3 = 5$ 15 tens put into groups of 3 tens. There are 5 groups. $150 \div 30 = 5$	Represent related facts with place value equipment when dividing by unitising. 180 is 18 tens. 18 tens divided into groups of 3 tens. There are 6 groups. $180 \div 30 = 6$ 100 00 00 00 00 100 00 00 00 12 ones divided into groups of 4. There are 3 groups. 12 hundreds divided into groups of 4 hundreds. There are 3 groups. $1200 \div 400 = 3$	Reason from known facts, based on understanding of unitising. Use knowledge of the inverse relationship to check. $3,000 \div 50 = 60$ $3,000 \div 500 = 6$ $5 \times 600 = 3,000$ $50 \times 60 = 3,000$ $500 \times 6 = 3,000$

Power Maths © Pearson 2022



using short division $268 \div 2 = ?$ A th There is 1 group of 2 hundreds. There are 3 groups of 2 tens. There are 4 groups of 2 ones.A th th th there are 4 groups of 2 ones. $264 \div 2 = 134$ 4 L T T	The model uses grouping. A sharing model can also be used, although the model would need adapting.	$\begin{array}{c ccccccccccccccccccccccccccccccccccc$
---	--	---



		4 q 2 T 0 4 q 2 T 0 4 q 2 T 0 4 q 2 T 0 4 q 2 T 0 4 q 2 T 0 4 q 2 T 0 6 0 0 0 0 4 q 2 T 0 6 0 0 0 0 6 0 0 0 0 4 q 2 T 0 0 6 0 0 0 0 0 6 0 0 0 0 0 0 4 q 2 T 0 <t< th=""><th></th></t<>	
Understanding remainders	Understand remainders using concrete versions of a problem. 80 cakes divided into trays of 6. 80 cakes in total. They make 13 groups of 6, with 2 remaining.	Use short division and understand remainders as the last remaining 1s. $\begin{bmatrix} 1 \\ 8 \\ 0 \end{bmatrix} \xrightarrow{T} 0 \\ \textcircled{0} \\ \end{array} $	In problem solving contexts, represent divisions including remainders with a bar model. $ \begin{array}{c ccccccccccccccccccccccccccccccccccc$
Dividing decimals by	Understand division by 10 using exchange.	Represent division using exchange on a place value grid.	Understand the movement of digits on a place value grid.

Power Maths © Pearson 2022



10, 100 and			
1,000	2 ones are 20 tenths. 20 tenths divided by 10 is 2 tenths.	0 Tth Hth 0 This is constants This is equivalent to 10 tenths and 50 hundredths. 10 tenths divided by 10 is 1 tenth. 50 hundredths divided by 10 is 5 hundredths. 1.5 divided by 10 is 1 tenth and 5 hundredths. 1.5 divided by 10 is 1 tenth and 5 hundredths. 1.5 \div 10 = 0.15 10 = 0.15	$\begin{array}{c ccccccccccccccccccccccccccccccccccc$
Understanding the relationship between fractions and division	Use sharing to explore the link between fractions and division. <i>1 whole shared between 3 people.</i> <i>Each person receives one-third.</i>	Use a bar model and other fraction representations to show the link between fractions and division. $I \div 3 = \frac{1}{3}$	Use the link between division and fractions to calculate divisions. $5 \div 4 = \frac{5}{4} = 1\frac{1}{4}$ $11 \div 4 = \frac{11}{4} = 2\frac{3}{4}$

Power Maths © Pearson 2022



	Year 6			
	Concrete	Pictorial	Abstract	
Year 6 Addition				
Comparing and selecting efficient methods	Represent 7-digit numbers on a place value grid, and use this to support thinking and mental methods.	Discuss similarities and differences between methods, and choose efficient methods based on the specific calculation. Compare written and mental methods alongside place value representations. +3,000 + 500 + 20 + 20 + 20 + 20 + 20 + 20	Use column addition where mental methods are not efficient. Recognise common errors with column addition. $32,145 + 4,302 = ?$ $\frac{\text{TTh Th H T 0}}{3 2 1 4 5} \qquad \frac{\text{TTh Th H T 0}}{3 2 1 4 5}$ $+ \frac{4 3 0 2}{3 6 4 4 7} \qquad + \frac{4 3 0 2}{7 5 1 6 5}$ $Which method has been completedaccurately?$ $What mistake has been made?$ Column methods are also used for decimal additions where mental methods are not efficient. $\frac{\text{H T 0 · Tth Hth}}{1 4 0 \cdot 0 9}$ $+ \frac{4 9 \cdot 8 9}{1 8 9 \cdot 9 8}$	

Power Maths © Pearson 2022



Selecting mental methods for larger numbers where appropriate	Represent 7-digit numbers on a place value grid, and use this to support thinking and mental methods. 2,411,301 + 500,000 = ? This would be 5 more counters in the HTh place. So, the total is 2,911,301. 2,411,301 + 500,000 = 2,911,301	Use a bar model to support thinking in addition problems. 257,000 + 99,000 = ? ? $f_{257,000}$ $f_{100,000}$ <i>I added 100 thousands then subtracted</i> <i>1 thousand.</i> 257 thousands + 100 thousands = 357 thousands 257,000 + 100,000 = 357,000 357,000 - 1,000 = 356,000 So, 257,000 + 99,000 = 356,000	Use place value and unitising to support mental calculations with larger numbers. 195,000 + 6,000 = ? 195 + 5 + 1 = 201 195 thousands + 6 thousands = 201 thousands So, 195,000 + 6,000 = 201,000
Understanding order of operations in calculations	Use equipment to model different interpretations of a calculation with more than one operation. Explore different results. $3 \times 5 - 2 = ?$	Model calculations using a bar model to demonstrate the correct order of operations in multi-step calculations. 16×4 cab $444444444444444444444444444444444444$	Understand the correct order of operations in calculations without brackets. Understand how brackets affect the order of operations in a calculation. $4 + 6 \times 16$ 4 + 96 = 100 $(4 + 6) \times 16$ $10 \times 16 = 160$

Power Maths © Pearson 2022



	$3 \times 5 - 2$ $\downarrow \qquad \qquad$	$3 \times 5 - 2$ $\downarrow \qquad \qquad$		
Year 6 Subtraction				
Comparing and selecting efficient methods		of larger numbers.	Compare subtraction methods alongside place value representations. $\begin{array}{r} \hline & \hline $	Compare and select methods. Use column subtraction when mental methods are not efficient. Use two different methods for one calculation as a checking strategy. $\frac{\frac{Th}{1} + \frac{H}{9} + \frac{T}{9} + \frac{O}{9}}{\frac{1}{2} + \frac{O}{1,552} $

Power Maths © Pearson 2022



Subtracting mentally with larger numbers		Use a bar model to show how unitising can support mental calculations. 950,000 - 150,000 That is 950 thousands - 150 thousands $950 \xrightarrow{950}{150} \xrightarrow{950}{800}$ So, the difference is 800 thousands. 950,000 - 150,000 = 800,000	Subtract efficiently from powers of 10. 10,000 - 500 = ?
Year 6 Multiplication			
Multiplying up to a 4-digit number by a single digit number	Use equipment to explore multiplications. $\begin{array}{c ccccccccccccccccccccccccccccccccccc$	Use place value equipment to compare methods. Method I	Understand area model and short multiplication. Compare and select appropriate methods for specific multiplications. Method 3 $3,000 \ 200 \ 20 \ 5$ $4 \ 12,000 \ 800 \ 80 \ 20$ 12,000 + 800 + 80 + 20 = 12,900 Method 4 $3 \ 2 \ 2 \ 5$ $\times \ 4 \ 1 \ 2 \ 9 \ 0 \ 0 \ 1 \ 2}$
Multiplying up to a 4-digit number by a 2-digit number		Use an area model alongside written multiplication.	Use compact column multiplication with understanding of place value at all stages.

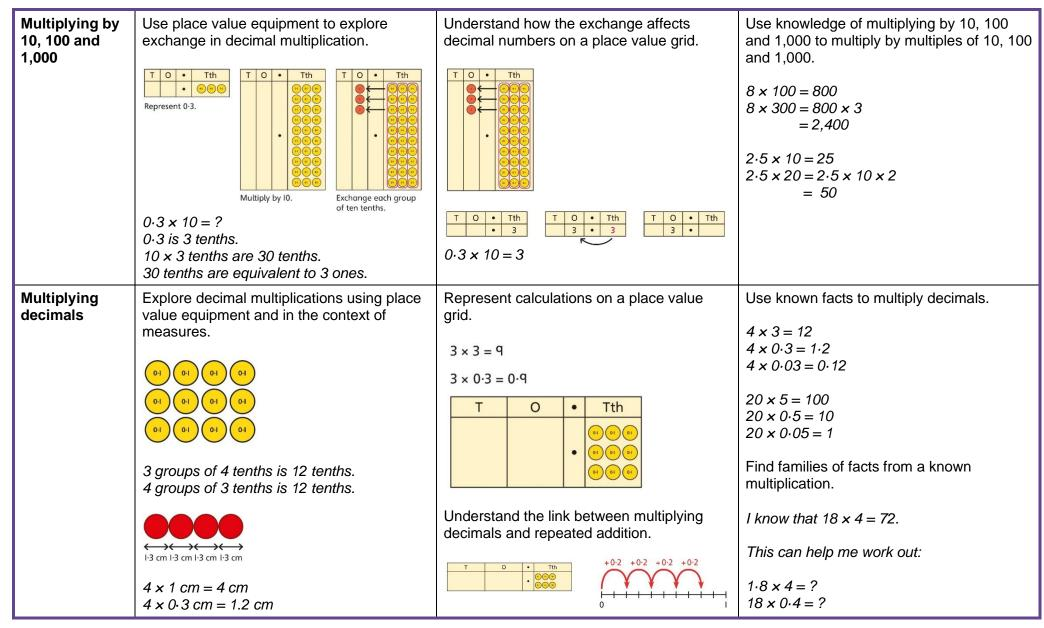
Power Maths © Pearson 2022



		Method I	
		1,000 200 30 5	2 3 5 × 2
		20 20,000 4,000 600 100 I 1,000 200 30 5	I 2 3 5 I × I,235 2 4 7 0 0 20 × I,235 2 5 9 3 5 2I × I,235
		$ \begin{array}{cccccccccccccccccccccccccccccccccccc$	<u>2 5 4 5 5</u> 21 × 1,255
		4 0 0 20 × 200 2 0 0 0 20 × 1,000 2 5 9 3 5 21 × 1,235	
Using knowledge of	Use equipment to understand square numbers and cube numbers.	Compare methods visually using an area model. Understand that multiple	Use a known fact to generate families of related facts.
factors and partitions to compare methods for multiplications		approaches will produce the same answer if completed accurately. $20 \frac{5.200 \times 20}{5.200 \times 5} \underbrace{5.200 \times 25}_{5.200 \times 25} 5.20$	70 × ,870 ÷ = 170
	$5 \times 5 = 5^2 = 25$ $5 \times 5 \times 5 = 5^3 = 25 \times 5 = 125$	5,000 200 20 5,000 × 20 200 × 20 5 5,000 × 5 200 × 5 5,000 × 5 200 × 5	170 x 12
		5.200 5 5.200 × 5 5 5.200 × 5 5 5.200 × 5 5 5.200 × 5	Use factors to calculate efficiently.
		5 5,200 × 5 5 5,200 × 5	15 × 16 = 3 × 5 × 2 × 8 = 3 × 8 × 2 × 5
		Represent and compare methods using a bar model.	$= 24 \times 10$ = 240

Power Maths © Pearson 2022



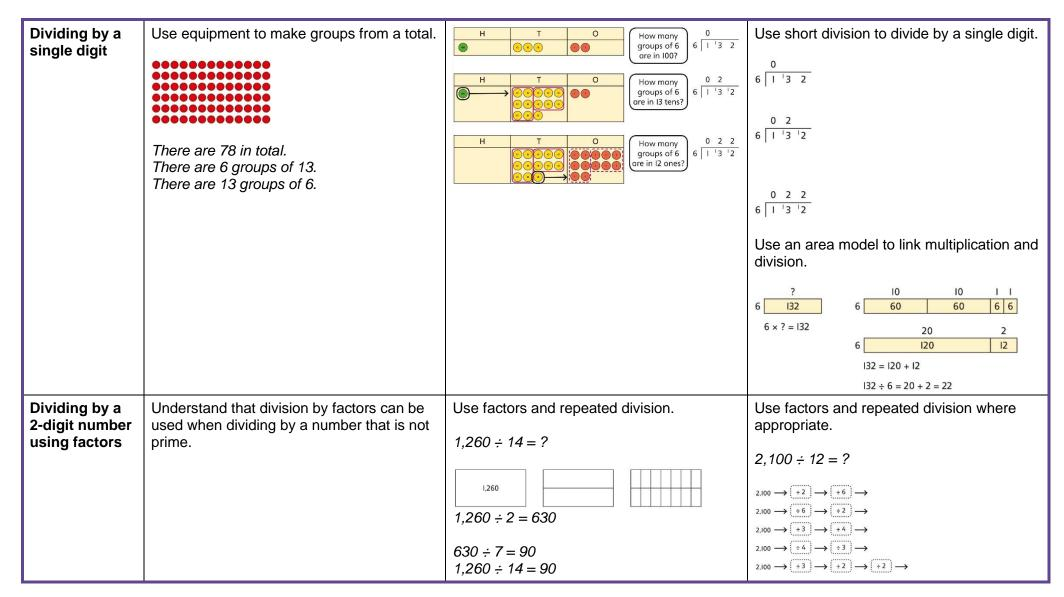


Power Maths © Pearson 2022



	$4 \times 1.3 = 4 + 1.2 = 5.2 \text{ cm}$		$180 \times 0.4 = ?$ $18 \times 0.04 = ?$ Use a place value grid to understand the effects of multiplying decimals.
			H T O • Tth Hth
			2 × 3 6 •
			0·2 × 3 0 • 6
			0.02 × 3
Year 6 Division			
Understanding factors	Use equipment to explore different factors of a number.	Recognise prime numbers as numbers having exactly two factors. Understand the link with division and remainders.	Recognise and know primes up to 100. Understand that 2 is the only even prime, and that 1 is not a prime number.
	24 ÷ 4 = 6 30 ÷ 4 = 7 remainder 2		I 2 3 4 5 6 7 8 9 10 II 12 13 14 15 16 17 18 19 20 21 22 23 24 25 26 27 28 29 30
	4 is a factor of 24 but is not a factor of 30.	I7÷2=8rl I7÷3=5r2 I7÷4=4rl I7÷5=3r2	3) 32 33 34 35 36 37 38 39 40 41 42 43 44 45 46 47 48 49 50







Dividing by a 2-digit number using long division	Use equipment to build numbers from groups.	Use an area model alongside written division to model the process. $377 \div 13 = ?$	Use long division where factors are not useful (for example, when dividing by a 2-digit prime number). Write the required multiples to support the division process. $377 \div 13 = ?$ 1 + 1 + 1 + 1 + 1 + 1 + 1 + 1 + 1 + 1 +
---	---	--	--



			3 $21\overline{7 \ 9 \ 8}$ $-\frac{6 \ 3 \ 0}{1 \ 6 \ 8}$ $3 \ 8$ $21\overline{7 \ 9 \ 8}$ $-\frac{6 \ 3 \ 0}{1 \ 6 \ 8}$ $-\frac{6 \ 3 \ 0}{1 \ 6 \ 8}$ $-\frac{1 \ 6 \ 8}{0}$ Divisions with a remainder explored in problem-solving contexts.
Dividing by 10, 100 and 1,000	Use place value equipment to explore division as exchange. $ \begin{array}{c ccccccccccccccccccccccccccccccccccc$	Represent division to show the relationship with multiplication. Understand the effect of dividing by 10, 100 and 1,000 on the digits on a place value grid. $\underbrace{ 2 _{1/2}$	Use knowledge of factors to divide by multiples of 10, 100 and 1,000. $40 \div 50 = 10$ $40 \rightarrow \div 10 \rightarrow \div 5 \rightarrow ?$ $40 \rightarrow \div 5 \rightarrow \div 10 \rightarrow ?$ $40 \div 5 = 8$ $8 \div 10 = 0.8$ So, $40 \div 50 = 0.8$
Dividing decimals	Use place value equipment to explore division of decimals.	Use a bar model to represent divisions.	Use short division to divide decimals with up to 2 decimal places.

Power Maths © Pearson 2022



01 01 <td< th=""><th>$\begin{array}{c c c c c c c c c c c c c c c c c c c$</th><th>$\begin{array}{c ccccccccccccccccccccccccccccccccccc$</th></td<>	$ \begin{array}{c c c c c c c c c c c c c c c c c c c $	$ \begin{array}{c ccccccccccccccccccccccccccccccccccc$
--	---	--